## **AIRSTREAM**<sup>TM</sup> 75 YEARS OF ADVENTURE AND DISCOVERY

"Once you live in a home on wheels, you're never satisfied to be anchored to a permanent home again." **Popular Mechanic** Magazine, 1936





## 2006 Parkway FEATURES

The Parkway is like having a motorcoach, a second car, and a tow vehicle all in one!

High quality interior finishes: a choice of seating fabrics, oak laminate cabinets, and brushed nickel hardware.

Overhead cabinets and lidded storage bins under the sofas keep your gear stowed safely while you're on the move.

Towing capacity of 5,000 pounds adds even more travel versatility.

AIRSTREAM 419 West Pike Street, P.O. Box 629 Jackson Center, Ohio 45334 Telephone: 937-596-6111 www.airstream.com

# **2006** Parkway Coach

Ready to go at a moment's notice, the new Parkway has everything you could want in a compact Touring Coach - getting there is as fun as being there.

Airstream drivers log millions of miles every year - and their insights inspire Airstream's engineers for new products. Introducing the Parkway Touring Coach: the economical answer to your traveling needs. As easy to maneuver as the family car, this little powerhouse has a well-equipped kitchen and bath, full interior headroom and a spacious sleeping area - all wrapped up in 22' of Airstream ingenuity. You've dreamed about it, now do something about it: do more of what's important to you in Airstream's sleek and comfortable new Parkway Touring Coach.

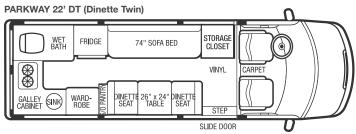


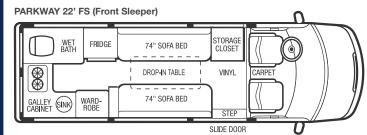
## AIRSTREAM Specifications and Floorplans

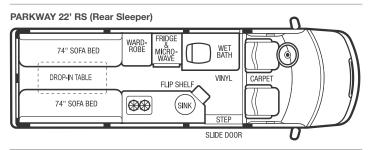
PARKWAY TOURING COACH

Parkway Touring Coach	<b>22'</b> DT & FS Dinette Twin & Front Sleeper	22'RS Rear Sleepe
Exterior height with A/C	9'3"	9'3"
Exterior length	22'	22'
Exterior width (at the running boards)	84"	84"
Interior head room	6'1"	6'1"
Interior width at floor	68"	68"
2500 DaimlerChrysler Sprinter van	STD	STD
Mercedes - 2.7 liter turbo charged 5 cylinde	r diesel STD	STD
UBW (lbs)	6,408	TBD
NCC (lbs)	2,142	TBD
GVWR (lbs)	8,550	8,550
Seating capacity	6	6
Sleeping capacity	2	2
Fuel tank capacity (gal)	26.4	26.4
Water tank with drain valve (gal)	30	26.5
12V heated black tank (gal)	N/A	20
12V heated gray tank (gal)	N/A	18
12V heated combo gray/black holding tank	(gal) 31	N/A
LPG (lbs)	23	23
Water Heater (gal) with electronic ignition	6	6
Furnace (BTU)	12,000	12,000
Fridge (cu. ft.)	3	3









#### Mobile living at its best.

The driver's compartment has oversized windows for enhanced visibility. An efficiency kitchen contains everything you need. Heating and optional cooling systems will keep you comfortable. A bed unfolds when the day's adventures are done. This is the life!





PKWY-SS-06A Please visit www.airstream.com for a full set of specifications, options and floorplans. Specifications are subject to change without notice.

