## **2012 Interstate** Touring Coach

# adventure, inspired by **AIRSTREAM**



### **2012 Interstate** Touring Coach

### Experience the legends of Airstream® and Mercedes-Benz®.

The road is calling. Are you ready to roll?

Founded in 1931, Airstream is truly an American icon. With a sterling reputation, built on a foundation of unique designs, futuristic innovations and dependable durability, Airstream has been inspiring adventures for over 80 years.

Since its inception in 1886, Mercedes-Benz has also been renowned — and synonymous with unmatched automotive luxury, performance and advanced technologies.

Naturally, when these two world-class companies rallied together to create the Airstream Interstate, it made perfect sense. By pairing sleek, Airstream styling with the precision engineering of the Mercedes-Benz Sprinter, the result is a seamless expression of power, opulence, comfort and reliability: Airstream Interstate.

If you're ready to experience your next adventure on a purely luxurious level, roll with the legends. Airstream and Mercedes-Benz.



#### adventure, inspired by

### **AIRSTREAM**



#### **Best In Class**

Innovative engineering. Premiere craftsmanship.
Unparalleled design. It's all part of Airstream's
"Pursuit of Perfection" — and it's why the
Airstream Interstate is considered to be the
ultimate Touring Coach on the road today.

With its beautifully appointed, well-equipped cabin, superior handling and unmatched reliability, it's no wonder this highly acclaimed vehicle tops the wish list of so many road-loving adventurers. Isn't it time you experienced the Airstream difference?

The 8-Point Pursuit of Perfection Checklist:

• Safety • Technology

• Design • Luxury

• Craftsmanship • Performance

• Innovation • Peace of Mind



### **2012 Interstate** Interior



### Take to the road in comfort and style.

Talk about a soft touch — aboard the luxuriously appointed Interstate, you'll feel like you own the road.

Step in and surround yourself with bold, beautiful, contemporary design. With a variety of colors, finishes and fabrics, you'll choose the perfect look for your Interstate interior.





adventure, inspired by

### **AIRSTREAM**







Then settle in and slip effortlessly into maximum ergonomic comfort. The Interstate can accommodate up to eight travelers — with enough legroom to let you all stretch out and enjoy the ultimate home away from home.

And these elegant, spacious interiors are just the beginning of your Airstream Interstate adventure — there's much more to explore! So step in. Ease back. And enjoy the ride.

Features. Function. Flexibility. Fun...and More.

5 Floorplans. Your options abound. Choose the seating, socializing and sleeping arrangement that best fits your individual travel preference.

2 Interior Décor Choices. Distinctive or distinguished — go with the look that works for you.

 Cockpit – Driver and passengers will enjoy the ultimate in comfort, control and safety. Cockpit interior includes Ultraleather® ergonomically shaped seats, custom carpet floor mats, multi-functional steering wheel, multiple in-dash systems to provide multimedia information technology, navigation, rear view camera and much more.

- Main Cabin From the Airstream signature aluminum accents to the sumptuous Ultraleather® seating, to the handcrafted, high-gloss, laminated cabinetry, it's clear why these interiors truly are Best in Class. You'll appreciate the widescreen HD TV/DVD, LED lighting, generous head room, space to get comfy and the day/night privacy shades.

  Whether you're sharing a meal, watching the game or just kicking back, this is the very definition of comfort.
- Galley Aboard the Interstate, you can be a gourmet
  on the go with Corian® countertops and backsplash,
  stainless sink, stainless microwave, glass-covered,
  stainless-steel cooktop and a stainless refrigerator that's
  90 percent more efficient than conventional RV models.
- Private Bathroom With more amenities than you can imagine, we've included sink, shower, commode and an expandable pocket door for additional space. You simply have to see it for yourself.



### **2012 Interstate** Exterior



Turn heads. Take charge. Go bold.

Exquisite exterior styling and design offers beautiful body lines, superior stance — and an uncompromising presence on the road.

The powerful, elegant Interstate profile lets you travel well...and travel in style.



**Best in Class exterior design features** a striking collection of decorative body trim, including chrome appearance package, Alcoa® aluminum wheels, fog lamps and more.

Choose from three sophisticated exterior colors: Jet Black, Sheer Silver Metallic and Summit White.

Other outstanding exterior features include:

- Power Awning
- Power Entry Step (sliding side door)
- LED Patio Light
- Exterior Shower
- Grill Hook-up
- 110 Volt Power Outlets
- Cable or Satellite TV Hook-ups





# adventure, inspired by AIRSTREAM







### 2012 Interstate Safety and Systems

#### **Superior Safety and Systems**

Beyond the sleek, streamlined body and sumptuous interiors, you'll find superior engineering and technological excellence.

The Mercedes-Benz Sprinter chassis is built to Airstream's unique specifications to deliver the most highly advanced, state-of-the-art systems on the road today. For safety, performance, unsurpassed quality and unbeatable durability, the Airstream Interstate is second to none. Those who roll with the best, roll with the Interstate.

#### **Safety System**

• Advanced safety systems are integrated throughout the Interstate. These include state-of-the-art Mercedes-Benz Adaptive ESP® (Electronic Stability Program), which combines eight individual onboard systems into one smart, superior safety system. It greatly reduces the dangers of skidding, sliding sideways, brake locking, rollover and loss of traction. Additional safety features include: driver and passenger air bags, three-point seat belts with belt tensioners for all captain's chairs, hands-free phone conversations, navigation assistance and rear view camera monitor. Whether you're driving, maneuvering, reversing or towing, you'll feel confident and in control.

 Onboard Safety Systems keep things safe and sound including a First Aid Kit, LP Gas Detector, Smoke and CO Alarm and Fire Extinguisher.

#### **Powertrain System**

Mercedes-Benz V6 3.0L Turbo Diesel engine delivers
quick acceleration, outstanding torque, exceptional fuel
mileage (18+ MPG) and legendary reliability. BlueTEC SCR
technology complies with strict emission standards and
delivers one of the cleanest engines in the world. An
enhanced 5-speed automatic transmission, featuring
Start-off Assist is also included.

#### **Chassis System**

 Mercedes-Benz 3500 Chassis provides maximum strength and durability while delivering amazing car-like handling with independent front suspension. Reinforced leaf springs, rack and pinion steering, four wheel disc brakes, premium all-season tires and Alcoa® aluminum wheels are also standard.

#### **Towing System**

- Mercedes-Benz tow package allows for a heavy-duty towing capacity of up to 6,900 pounds. It also includes seven-pin trailer wiring and is pre-wired for a brake controller.
- Mercedes-Benz ESP Trailer Stability Assist enhances driving safety when towing a trailer.

#### **Navigation System**

 Innovation abounds with the latest in-dash, multimedia technology. We've included the world's leading GPS navigation system with voice guidance, traffic data, lane assist for upcoming intersections, speed limit notification and over six million points of interest. The system also includes an ecoRoute® function that will automatically search for the most fuel-efficient routes.

#### **Maintenance System**

 Mercedes-Benz Active Service System (ASSYST) is an onboard maintenance system that monitors usage and provides recommended service intervals. Maintenance intervals can be extended up to 10,000 miles or two years depending on usage, which can also help reduce maintenance and repair expenses.

#### **Electrical System**

- The highly advanced electrical system is both easy and safe to use. It allows you to hook-up to 30 amp shore power or to engage the onboard power plant system, which includes a 2.5kW Onan® generator, two 12-volt deep cycle, maintenance-free Absorbed Glass Mat (AGM) batteries, 750 watt inverter/45 amp multi-stage charger, heavy duty 110V landline connection, 220 amp heavy duty alternator, and optional 50 watt solar panel. Highly efficient LED technology is integrated throughout the coach, for significant energy savings.
- The Energy Management System (EMS) simplifies the process by automatically monitoring and managing the 110 volt electrical appliances and system.



• Pure entertainment pleasure is integrated throughout the cabin with the latest and greatest technology. The in-dash experience includes a multimedia, seven inch touchscreen system, featuring remote control, Sirius® Satellite Radio, AM/FM/CD/DVD/Navigation, Pandora® Internet Radio connectivity, iPod video direct cable compatibility with iPod®, iPhone and iPad. Bluetooth® technology allows for safe, hands-free calling, along with the ability to listen to music wirelessly from Bluetooth® devices. The in-cabin entertainment experience also offers superslim LED LCD wide-screen, high definition TV and DVD combination with Dolby® Digital Theater System and remote control. TV can be viewed while stationary or in-motion via the omnidirectional antenna. Please consult your Airstream dealer for additional information regarding cable or satellite TV options.

adventure, inspired by

**AIRSTREAM** 

#### **Plumbing System**

• This well-designed and well-built plumbing system consists of high-grade materials and components, including Atwood® XT combination gas/electric hot water heater with aluminum tank, electronic direct spark ignition, 50 PSI Flo-jet water pump, automatic heated tanks, probe-less tank sensors, inline water filter, water flex lines, water pressure regulator, lowpoint drain valves, HEPVO waterless waste valves, premium faucets, RV360 roof-mounted vent caps, macerator waste pump and termination valve, power retractable waste hose reel and electric dump valve.

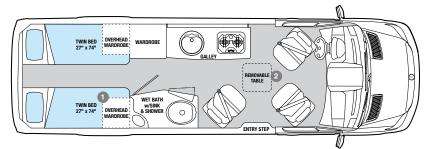
#### **Construction System**

• Extreme engineering and design goes into the building and construction, including a unique, highly advanced, seven-layer composite flooring system that's 1.5 inches thick and provides superior strength and durability. The flooring also offers a high R factor, isolation from road noise and resistance to expansion and contraction. R7 fiberglass insulation throughout the main cabin helps keep the inside of the coach comfortable and quiet. Beautifully curved, high-gloss, laminated cabinetry has been constructed with artful, high-quality craftsmanship. The premium flush-mounted release buttons and heavyduty solid hardware hinges provide solid-shut cabinets and rattle-free traveling. Other premium materials include Airstream signature aluminum ceilings and extruded aluminum under-cabinet molding.

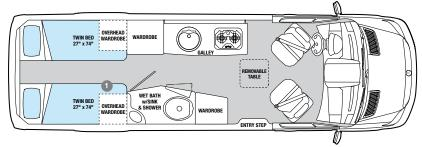


### **2012 Interstate** Specifications

TWIN SERIES The Twin Series is designed for 2-3 people and places a premium on fixed sleeping quarters, extra storage, great social space and a large galley area.

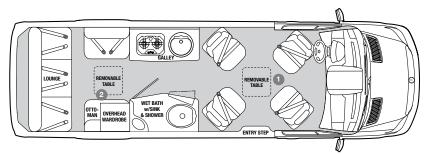


Twin - Seats: 3 Sleeps: 2

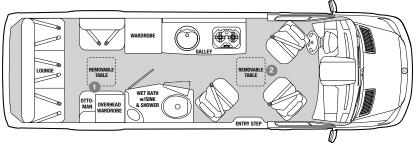


Twin Dual Wardrobe - Seats: 2 Sleeps: 2

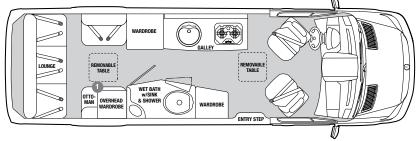
**LOUNGE SERIES** The Lounge Series is designed with a tremendous amount of flexibility for carrying 6-8 people and has great social spaces, storage solutions and sleeping accommodations.



Lounge - Seats: 8 Sleeps: 2



Lounge Wardrobe - Seats: 7 Sleeps: 2



Lounge Dual Wardrobe - Seats: 6 Sleeps: 2



- **1** STANDARD TV/DVD
- **2 OPTIONAL SECOND TV/DVD** (not available for Dual Wardrobe Floorplans)

#### adventure, inspired by

### **AIRSTREAM**

#### **TECHNICAL SPECIFICATIONS**

Chassis	Mercedes-Benz® Sprinter 3500	
Engine	Mercedes-Benz® 3.0L V6 Turbo Diesel	
Emissions	BlueTEC SCR Technology, 50 State – EPA/CARB Standards	
Horsepower	188	
Transmission	5 Speed Automatic	
Axle Ratio	3.92	
Wheelbase	170"	
MPG*	18+ Estimated Highway	
Chassis Safety System	Mercedes-Benz® Adaptive ESP® (Electronic Stability Program)	
GVWR/GCWR	11,030 lbs/15,250 lbs	
UVW	8,133 lbs (Lounge Series), 8,056 lbs (Twin Series)	
OCCC	2,897 lbs (Lounge Series), 2,974 lbs (Twin Series)	
Tow Package	Mercedes-Benz® Hitch, 7 Pin Trailer Plug, Brake Control Pre-wire	
Tow Capacity**	ty** Up to 6,900 lbs	
Trailer Safety System	Mercedes-Benz® Trailer Stability Assist System	
Overall Length	22'9"	
Overall Height	9'8" (including A/C)	
Overall Width	6'7.7"	
Interior Height/Width	6'2.25"/5'10"	
Tank Capacities	32 gals (Fresh), 27 gals (Grey), 15 gals (Black)	
LPG	18.9 gals	
Diesel Fuel	26.4 gals	
Air Conditioner	13,500 BTU	
Furnace	16,000 BTU	

Nater Heater	6 gals (Output of 9 gals)	
Heated Tanks	Fresh and Grey Tanks (12 volt)	
Refrigerator	3.1 cubic feet (12 volt and 110 volt)	
Vlicrowave	1.2 cubic feet Convection	
Cooktop	2 Burner with Integrated Cover	
Safety Components	LP Gas Detector, Smoke and CO <sub>2</sub> Alarm, Fire Extinguisher, First Aid Kit	
Plumbing System	Macerator Pump System	
V Antenna	OmniDirectional In-motion VHF/UHF	
V Cable	Cable TV Outlets/Hook-ups	
TV Satellite	Pre-wired for Satellite Dish	
Electrical System	3 0 3 4 7	
Converter/Inverter		
Generator	2.5 kW (LPG) with Remote Start	
Batteries (Coach)	2-12 Volt Deep Cycle Maintenance Free Group 24 AGMs	
Shore Power	30 amp/110 volt Service	
Solar Power	50 watt Solar Panel (Optional)	
Support	24/7 365 Roadside Assistance	
Varranty***	3 Years/36,000 Miles Airstream 3 Years/36,000 Miles Mercedes-Benz® 5 Years/100,000 Miles Mercedes-Benz® Engine	

<sup>\*</sup>Actual mileage may vary due to load, driving style, and overall conditions.

Exterior	
Exterior Color	
Black	OPT
Silver	OPT
White	STD
Chrome Accents	STD
Fog Lamps	STD
Alcoa® Aluminum Wheels	STD
Power Awning	STD
Power Entry Step (sliding side door)	STD
LED Patio Light	STD
Exterior Shower	STD
Locking Fuel Fill Door	STD
90% Tinted Glass	
-Except Cab Area	STD
LP Accessory Hook-up	STD
110 Volt Power Outlet	STD

Interior	
Interior Décor	
Light Camel	STD
Onyx	STD
Driver/Passenger Compartment	
Driver/Passenger Air Bags	STD
Power Windows	STD
Power Door Locks	STD
In-Dash Air Conditioning	STD
Floor Mats	STD
Ultraleather® Swivel Captains Chairs	
with 3-Point Safety Belts	STD
Privacy Curtain	STD
Dash Trim Accents	STD
Driver Cockpit	
Multifunctional Steering Wheel	STD
Tilt and Telescopic Steering Wheel	STD
Touch Screen NAV/SAT Radio/DVD	
System (7")	STD
Rearview Mirror Camera Monitor	STD
In-dash Maintenance Monitoring	
System	STD

-	Main Cabin	
	Signature Aluminum Finish	STD
	High Gloss Laminate Cabinetry	STD
-	Ultraleather® Seating	STD
	Day/Night Shades	STD
	LED Widescreen HDTV/DVD	
_	Combination (19")	STD
	Second LED Widescreen	OPT
_	HDTV/DVD Combination (19")	OPT
	Corian® Pedestal Table	STD
	LED Lighting	STD
	Rear Window Defroster	STD
	Rear Stereo Speakers	STD
	Power Rear Sofa (Lounge Series)	STD
-	Twin Rear Beds (Twin Series)	STD
	Sleeping Accommodations for 2	STD
	Galley	
	Corian® Countertop with Backsplash	STD
	Sink with Integrated Cover/	
	Fold Down Faucet	STD
	Corian® Galley Flip-up Shelf	STD

Bathroom (Wet Bath)	
Toilet	STD
Shower	STD
Sink with Mirror	STD
Retractable Clothesline	STD
Towel Rack	STD
Expandable Pocket Door for Additional Space	STD

Please visit www.airstream.com for more detailed information.

### COLOR OPTIONS

#### **Exterior Colors**



Jet Black



Sheer Silver Metallic



Summit White

#### Onyx Interior Décor



Seating



Flooring



Cabinetry



Countertop

#### Light Camel Interior Décor



Seating



Flooring



Cabinetry



Countertop

 $<sup>^{**}</sup>$ Typical tow capacity will range from 4,200-6,900 lbs dependant upon build spec and intended vehicle loading with people, cargo, and fluids.

<sup>\*\*\*\*</sup>New Vehicle Limited Warranty. Individual components may vary. See Owners Manual for specific warranty coverage and information.



## Welcome to the World of Airstream® and Mercedes-Benz® Visit www.airstream.com for detailed product information.

## adventure, inspired by AIRSTREAM









INDUSTRIES, INC.



All content and images

© Airstream 2011

Interstate 5k 10/11

Airstream, Inc.
419 West Pike Street
P.O. Box 629
Jackson Center, OH
45334 USA
937-596-6111
www.airstream.com

Product information, specifications and photography in this brochure were as accurate as possible at time of printing. Photographs may contain some features that are optional on your vehicle. Since we continually strive to improve our products, actual products may differ. Prices and specifications are subject to change without notice. All capacities are approximate and dimensions are nominal. Some features or options may be different or unavailable in Canada.

Vehicle Loading – Every effort has been made to provide the greatest number of options for the recreation vehicle owner. Along with these choices comes the responsibility to manage the loads that are imposed by the choices so that they remain within the manufacturer's specified chassis weight limits. Do not overload the recreation vehicle.

Dry Weights – Based on standard features; optional equipment not included. Net Carrying Capacity (NCC) is determined by subtracting Unit Base Weight (UBW) from the Gross Vehicle Weight Rating (GWWR), and is the capacity available for water, options and cargo. Liquid capacities and weights are approximations only.

Warning – This information is intended as a guide only. Weights of individual vehicles may vary. Consult your owner's manual for complete loading, weighing, and towing instructions.

Airstream is proud to offer free 24/7 assistance on all 2012 and newer model year Touring Coaches for two years. Not only does this service provide emergency roadside service should you have a breakdown, but Coach-Net membership plans also provide technical service for vour Airstream after hours should you have any questions. Contact Coach-Net at www.nmca.com or 877-801-0333.



RV Membership Plans

