

AIRSTREAM SEE MORE DO MORE LIVE MORE

Classic Limited
Travel Trailer



Classic Limited: 1. of the first or highest class or rank. 2. serving as a standard, model, or guide. 3. of or adhering to an established set of artistic or scientific standards or methods. (The American College Dictionary)

2008 Airstream Classic Limited Travel Trailer

It's hard to get any more Classic than Airstream's Classic Limited travel trailer. It's as timeless as the day it was conceived, and since that day has become a legend on the road, a true icon of American design, never compromising the elements—artistic or scientific—that made it justly famous. As Airstream founder Wally Byam said, "Let's not make changes—let's make only improvements."

Whether your taste is traditional or high-end, whether your goals are relaxing in nature or high adventure, whether you're escaping or joining in, alone or with family, the Airstream Classic Limited is for you. Nowhere else will you find a home-away-from-home with this perfect balance of luxury and efficiency, and this kind of living history.

To us, the word Classic means upscale as well as traditional, innovative as well as thoroughly tested, conservative as well as cutting edge. That may sound paradoxical, but Airstream is no newcomer to paradox. In Byam's words: "It was impossible, so it took a little longer to accomplish." At Airstream, we take the time to engineer the impossible. After all, for more than three-quarters of a century we've been producing what looks impossible: a travel trailer whose chassis is strong enough to support an elephant, but whose body is light enough to be lifted by only two men. Our principle of integrating lightness and strength with aerodynamics has never changed.

Every inch of an Airstream Classic Limited has a functional purpose, and not one of those inches was built for planned obsolescence. You can buy an Airstream today and join the thousands of Airstream owners still driving the original models they purchased. Two thirds of the Airstreams ever made—since the 1930's—are still on the road.

The Airstream Classic Limited Travel Trailer is all about luxury, comfort, and function. Long vacations, even full-time living, are effortless in the Classic Limited. This trailer is for people who want to explore what's around the next bend, discover new vistas, or return to favorite places. The thoroughness of an Airstream's self-sufficiency lets you switch gears on a dime. Our reliability really does let you leave your cares behind. Go ahead—chase the horizon. Or unhitch your Classic Limited and begin to relearn the long-forgotten art of relaxation.

Exterior:

A legend on the road. The Airstream Classic Limited's timeless design embodies nearly 80 years of engineering expertise: every fitting, every finish a result of Airstream's long experience on the highways and byways of the world. Our engineers design, refine, and make innovations in collaboration with Airstream owners world-wide, who've been helping Airstream field-test products since the 1930s.

The Airstream Classic Limited's silver curves are beautiful to behold, but they're not just for looks: the aircraft-industry born, aerodynamically shaped exterior design lowers wind resistance —requiring less horsepower and approximately 20% less fuel than conventional box trailers. Even the wide picture windows at each end of the Classic Limited are curved. Monocoque construction, ultralight materials, and a low center of gravity make towing the Classic Limited an experience unrivaled in the travel trailer industry.

Those curves don't mean we've cut any corners, either: nothing has been spared to create a living space that lets you entertain in style, dine in comfort, and relax in peace. Whether you're stealing some solitude to finish writing your novel, or hosting a party of friends fishing for muskie, no other travel trailer comes close to creating this luxurious residential living environment. And our slide-out models give you even more space to play with. Their electric operation, exterior slide-out cover, and built-in power travel locks make using them easier than ever.

Airstream's unique construction process also insures easy serviceability for all components. Everything, from furniture to appliances, is brought in through the door for installation, which means that after years of use, items requiring service can be accessed easily and even removed if necessary through the door.

Like other Airstream Travel Trailers, the Classic Limited is completely self-sufficient, so you can park it anywhere and stay awhile. Its holding tanks, water heater and furnace are seamlessly integrated into the body of the trailer, to maintain the Classic Limited's aerodynamic shape.

From its streamlined exterior, array of elegant floor plans, ingenious and ample storage, and generously-appointed interior—all built with Airstream's legendary attention to detail—the Classic Limited is everything you could wish for.

Just hitch up and go. It's simple.

Everything you need on the road.





Classic Design

Interior:

The Classic Limited's interior is designed to be comfortable no matter where you're headed or how long you'll be gone. The road is never too long when you have a spacious, comfortable living area, a generous floor plan that sleeps up to six people, a complete residential-style galley, bedroom doors that ensure privacy, plenty of wardrobe and storage space, and available separate shower and lavatory. Not to mention your choice of top-of-the-line entertainment packages. Other interior amenities include Corian counters, solid hickory cabinets, oil-rubbed bronze fixtures, and elegant upholstery options in color-schemes that will complement your individual style. The Classic Limited serves as a luxurious home-away-from-home for those who like to keep on the move.

The Classic Limited comes with aluminum-framed windows that are riveted into the shell. The windows utilize tempered safety glass with tint and UV inhibitors. Your Airstream will give you incredible panoramic views from the inside, and the plentiful windows maximize the interior's light and expand its sense of spaciousness. One of the most appealing things about these windows is that they truly bring the outdoors inside. The expansive windows also provide excellent airflow when they're open. Another feature of the Classic Limited is our Vista View windows. These smaller windows are positioned near the top of the Airstream to bring you privacy without darkness.

Hidden inside the Classic Limited's walls, but crucial for traveling comfort, is our residential-type 2.5" fiberglass batten insulation, which keeps the interior cool in the summer, warm in the winter, and quiet all year around. The Airstream Classic Limited is thoroughly insulated, including the floor and holding tanks.

Whether you're making buttermilk pancakes for six or lobster thermidor for two, the Classic Limited's sophisticated galley is up to the test. If cooking's what you're escaping from, there are plenty of other options: you can hop in the convenient shower, sit at the built-in writing desk and compose a letter, lounge on the sofa and work the Sunday Times Crossword (printed off your laptop). Spread maps across the dinette table and help your children or grandchildren plan the next day's route, or challenge them to a cut-throat game of Scrabble. If you're going somewhere for dinner, you can even step outside the Classic Limited and use its mirrored surface to comb down your cowlick or apply your lipstick. The Classic Limited gives you everything you need on the road.

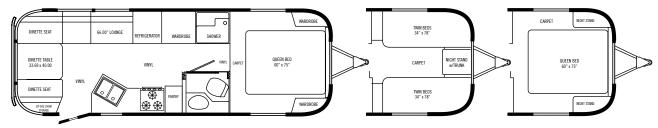
Classic Limited Travel Trailer Floorplans

25'FB Classic Limited

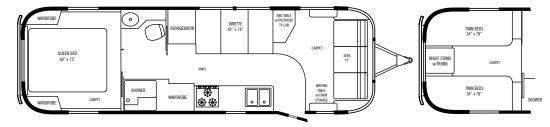
Optional Bedroom Floorplans



27' FB Classic Limited



30' Classic Limited






See www.airstream.com for more detailed specifications and options

Classic Limited Travel Trailer Floorplans

31' Classic Limited Dinette





34' Classic Limited



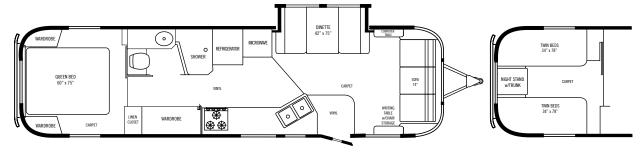




34' Classic Limited S/0

TWIN BEDS 34" x 78"

TWIN BEDS 34" x 78"



Classic Limited Specifications

Classic Clas	·	25'FB	27'FB	30'	30' SO	31'	34'	34' S0
Width Interior R5.5." R5.5		Classic	Classic	Classic	Classic	Classic	Classic	Classic
Width Interior 81 " 81" 81" 81" 81" 81" 81" 81" 81" 81"	Actual Length	25'9"	27'9.5"	31'	31'	31'	34'-10"	34'10"
Height Exterior WAIr Cond.	Width Exterior	8'5.5"	8'5.5"	8'5.5"	8'5.5"	8'5.5"	8'5.5"	
Height Interior WAir Cond. 65"	Width Interior	8'1"	8'1"	8'1"	8'1"	8'1"	8'1"	8'1"
Hitch Ball Height 18.75" 18.75" 18.75" 19.75" 18.75" 19.75" 18.75" 19.75	Height Exterior w/Air Cond.			9'7.5"	9'7.5"	9'7.5"	9'7.5"	
1.500 Lb. GWR	Height Interior w/Air Cond.	6'5"	6'5"	6'5"	6'5"	6'5"	6'5"	6'5"
10,300 Lb, GWR	Hitch Ball Height	18.75"	18.75"	18.75"	19.75"	18.75"	18.75"	
10,000 Lb. GWWR		N/A						Std
9,000 Lb. GWWR N/A Std N/A			N/A	N/A	Std			
Stot N/A	10,000 Lb. GVWR	N/A	N/A	Std	N/A	Std	N/A	
13,500 A/C, w/Heat Pump & Electronic Controls Std	9,000 Lb. GVWR	N/A	Std	N/A	N/A	N/A	N/A	
15,000 A/C, w/Heat Pump & Electronic Controls Opt	8,000 Lb. GVWR	Std	N/A	N/A	N/A	N/A	N/A	
13,500 A/C w/Heat Pump & Electronic Controls - bedroom and 50 Amp Service N/A	13,500 A/C, w/Heat Pump & Electronic Controls	Std	Std	Std	Std	Std	Std	Std
bedroom and 50 Amp Service N/A N/A </td <td></td> <td>0pt</td> <td>0pt</td> <td>0pt</td> <td>0pt</td> <td>0pt</td> <td>0pt</td> <td>0pt</td>		0pt	0pt	0pt	0pt	0pt	0pt	0pt
13,500 A/C w/Heat Pump - Bedroom N/A	13,500 A/C w/Heat Pump & Electronic Controls -	N/A	N/A	0pt	0pt	0pt	0pt	N/A
Furnace-w/Electronic Ignition 25000 BTU 30000 BTU 34000	bedroom and 50 Amp Service							
Water Tank w/Drain Valve - Gallons 39 39 54		N/A	N/A	N/A	N/A	N/A	N/A	0pt
Black Water Tank w/Tank Flush - Gallons 39 39 39 39 39 39 39 3	Furnace-w/Electronic Ignition	25000 B	TU 30000 B1	TU 34000 B	TU 34000 B	TU 34000 B	TU 34000 BT	U 34000 BTU
Gray Water Tank - Gallons 37	Water Tank w/Drain Valve - Gallons	39						
UBW (Unit Base Weight), w/o Options or Fluids 5900 6525 7095 7940 7050 7858 8247	Black Water Tank w/Tank Flush - Gallons			39				
Hitch Weight, w/o Options or Variable Wt. 780 790 670 1050 760 770 1150 NCC (Net Carrying Capacity) w/o 2,100 2475 2905 2360 2950 3642 3253 Options + Personal Cargo + Fluids Sleeping Capacity 4 4 - 6 4 - 6 4 - 6 4 - 6 4 - 6 4 - 6 4 - 6 4 - 6 Available Color Schemes Opt					37	37	37	
NCC (Net Carrying Capacity) w/o 2,100 2475 2905 2360 2950 3642 3253 Options + Personal Cargo + Fluids Sleeping Capacity 4 - 6 4 - 6 4 - 6 4 - 6 4 - 6 4 - 6 4 - 6 4 - 6 4 - 6 4 - 6 4 - 6 A -	UBW (Unit Base Weight), w/o Options or Fluids	5900		7095	7940	7050	7858	8247
Options + Personal Cargo + Fluids Sleeping Capacity Available Color Schemes Opt								
Sleeping Capacity 4 - 6		2,100	2475	2905	2360	2950	3642	3253
Available Color Schemes Opt Opt Opt Opt Opt Opt Crystal Creek Chiffon Cocoa Jade								
Crystal Creek Chiffon Cocoa Jade								
Chiffon Cocoa Jade	Available Color Schemes	0pt	0pt	0pt	0Pt	0pt	0pt	0pt
Cocoa Jade	Crystal Creek							
Jade	Chiffon							
	Cocoa							
Praline								
	_ Praline							

OFIED

07150

041.00

Product information, specifications, and photography in this brochure were as accurate as possible at time of printing. Photographs may contain some features that are optional on your vehicle. Since we continually strive to improve our products, actual products may differ. Prices and specifications are subject to change without notice. All capacities are approximate and dimensions are nominal. Some features or options may be different or unavailable in Canada.

Vehicle Loading — Every effort has been made to provide the greatest number of options for the recreation vehicle owner. Along with these choices comes the responsibility to manage the loads that are imposed by the choices so that they remain within the manufacturer's specified chassis weight limits. Do not overload the recreation vehicle.

Dry Weights — Based on standard features; optional equipment not included. Net carrying capacity (NCC) determined by subtracting unloaded vehicle weight (UVW) from gross vehicle weight (GVWR) and includes fluids, options, and cargo. Liquid capacities and weights are approximations only.

Warning — This information is intended as a guide only. Weights of individual vehicles may vary. Consult your owner's manual for complete loading, weighing, and towing instructions.

	25'FB Classic	27'FB Classic	30' Classic	30' SO Classic	31' Classic	34' Classic	34' SO Classic
A Few Of The Other Unique Features Of The Classic Limited							
Disc Brakes	Std	Std	Std	Std	Std	Std	Std
Hickory Interior w/Raised Panel Doors	Std	Std	Std	Std	Std	Std	Std
Oil Rubbed Bronze Hardware	Std	Std	Std	Std	Std	Std	Std
Cedar Lined Wardrobes	Std	Std	Std	Std	Std	Std	Std
Corian Counter Tops	Std	Std	Std	Std	Std	Std	StD
50 Amp Service w/2nd Air Conditioner	N/A	N/A	0pt	0pt	0pt	0pt	Opt
(Combined Option)							
Slide-Out Extension: Dinette	N/A	N/A	N/A	Std	N/A	N/A	Std
Interior Size: 22"D X 76.5"L X 64" H							
Electric Operation							
Slide-Out Cover							
Built In Electrically Operated Travel Locks							
Slide-Out Cover/Window Awning Combo	N/A	N/A	N/A	7'6.5"	N/A	N/A	7'6.5"
Pleated Shades Day/Night Lounge, Dinette & Galley,	Std	Std	Std	Std	Std	Std	Std
Night Only Bedroom (Na Panoramic Windows)							
Fabric Covered Interior Skin	Std	Std	Std	Std	Std	Std	Std
Vinyl Covered Soft Ceiling	Std	Std	Std	Std	Std	Std	Std
Zip Dee Chairs (2) (Standard Width)	Std	Std	Std	Std	Std	Std	Std
30 Lb. Aluminum Lpg Bottles (2) w/Sight Gauges	Std	Std	Std	Std	Std	Std	Std
(And Remote-w/Deluxe Panel)							
40 Lb. Aluminum Lpg Bottles(2) w/Sight	0pt	0pt	0pt	0pt	0pt	0pt	Opt
Gauges (And Remote-w/Deluxe Panel)							
Curbside Rear Window Awning 3'	N/A	N/A	N/A	N/A	N/A	Std	Std
Roadside Window Awning 13'-4"	N/A	N/A	Std	N/A	Std	N/A	N/A
Roadside Window Awning 14'-10"	N/A	N/A	N/A	N/A	N/A	Std	N/A
Roadside Window Awning 16' 4.5"	Std	N/A	N/A	N/A	N/A	N/A	N/A
Roadside Window Awning 18'7.5"	N/A	Std	N/A	N/A	N/A	N/A	N/A
Roadside Rear Window Awning 3'	N/A	N/A	Std	Std	Std	Std	Std



Classic.

AIRSTREAM 2008 See the Classic Limited online at www.Airstream.com

AIRSTREAM*

419 West Pike Street P.O. Box 629 Jackson Center, Ohio 45334 Tel: 937-596-6111 www.airstream.com

All content and images copyright © Airstream 2007 Selected photographs by Larry McCay www.larrymccay.com Design by Velocity7 www.velocity7.com

INDUSTRIES, INC.